# RESEARCH PROJECT AT UNIVERSITY OF NEVADA, RENO

### **QUARTERLY REPORT**

April 1, 2016 to June 30, 2016 Period

# **Year 2 Project**

# Shake Table Studies of a Bridge System with ABC Connections

Submitted by



M. Saiidi, A. Itani, M. Moustafa, and E. Shoushtari

Department of Civil and Environmental Engineering

University of Nevada, Reno

Reno, Nevada



Submitted

September 2016

# TABLE OF CONTENTS

A. Description of Research Project	••••••	3
A.2 Contribution to Expanding Use of ABC in Pra		
A.3 Research Approach and Methods		5
A.4 Description of Tasks to Be Completed in Resea	arch Project	6
Task 1- Literature Review	80% Completed	6
Task 2- Evaluate ABC connections and details	80% completed	7
Task 3- Develop preliminary design for a two-sp table testing:	an large-scale bridge model for shake	
50% Completed		
8		
A.5 Expected Results and Specific Deliverables	1	2

Year 2 Project: Shake Table Studies of a Bridge System with ABC

**Connections** 

UNR Project Website: <a href="http://wolfweb.unr.edu/homepage/saiidi/USDOT/index.html">http://wolfweb.unr.edu/homepage/saiidi/USDOT/index.html</a>

ABC-UTC Project Website: >>> ABC-UTC Webmaster—please update <<<<<

A. Description of Research Project

ABC connections for prefabricated members are particularly critical in moderate and high

seismic zones because earthquake forces place high demand on inelastic deformation of

adjoining columns. Structural integrity of the bridge has to be maintained by capacity-protected

connections that experience no or little damage.

Various ABC connections have been developed and investigated in the past few years. Because

of the critical role of bridge columns, the majority of these connections for column ends at

foundation and cap beams. In addition to column connections, superstructure to pier cap

connections are also important to ensure that no plastic deformations are developed within the

superstructure. Five types of ABC column connections have been developed [Ref. 1-57], each

with a variety of details:

1. Grouted Duct (GD) Connections

2. Mechanical Bar Splices

3. **Pocket Connections** 

4. Pipe Pin Connections

5. **Rebar Hinge Connections** 

3

Superstructure precast concrete or steel girder to pier cap seismic connections are also of different types and details depending on the type of girder (steel or concrete) and the mechanism to provide positive moment capacity at the superstructure cap beam interface.

Except for studies in Ref. 26 and 62, all the other reported studies on ABC connections have been on components consisting of single or a subassembly of part of bridges. Component studies have been essential in understanding the local behavior of connections and have provided invaluable information that is beginning to help formulate seismic design guidelines for ABC connections. However, important questions remain on the total bridge seismic response when these connections are integrated in a bridge system. For example, it is not known how "simple for dead, continuous for live (SDCL)" connections behave under seismic loading when the girders are integrated with precast cap beams and column pocket connections. The studies in Ref. 26 and 62 are on innovative concepts using advanced materials that are still emerging. Those studies do not directly address conventional reinforced concrete or steel materials and details.

There are three reasons for the lack of data on the seismic response of conventional ABC bridge systems: (1) It has been essential to develop an understanding of ABC connection behavior at the component level before system studies can be undertaken, (2) seismic studies of bridge systems requires unique distributed shake table systems with sufficient capacity to test large-scale bridge models, and (3) bridge system tests are costly because of the number of components involved and the associated labor and laboratory fee costs. The second barrier is addressed by the state-of-the-art shake table testing facility at UNR. The issue of cost can be addressed through allocating a portion of the ABC-UTC funds.

The purpose of the study proposed at UNR using the ABC-UTC funds is to integrate various ABC column and superstructure connections in shake table studies of a large-scale bridge model.

#### A.2 Contribution to Expanding Use of ABC in Practice

Because satisfactory seismic performance of bridges cannot be guaranteed unless the connections are sound and reliable, states in moderate and high seismic zones have viewed substantial research data on ABC connections as an essential prerequisite before ABC can be embraced. Plausible earthquake-resistant precast component connections have been developed and preliminary design guidelines are emerging. However, a holistic study of ABC bridge system and the effect of interaction and load distribution among bridge components is necessary before bridges with ABC connections can be confidently recommended for adoption in routine bridge design and construction in states that are susceptible to earthquakes. Incorporation of steel girders in this study will generate information and could help expand the options available to bridge designers in moderate and strong seismic zones.

#### A.3 Research Approach and Methods

The overall objective of the proposed study is to investigate the seismic performance of a large-scale two-span bridge system that integrates some of the more promising ABC connections that have been proof tested. The selection of the connections will be based on the latest state-of-the-art review, a recently developed evaluation document [63], feedback from other ABC-UTC researches, the ABC-UTC-Seismic steering committee, and the AASHTO T-3 committee. A two-span bridge model with concrete substructure, steel girders, and precast deck panels is envisioned. The bridge model will be supported on three shake tables at UNR and will be

subjected to bidirectional horizontal seismic loading. Representative earthquake records will be simulated at the pier base and the abutments. The model will be tested under seismic loading of increasing amplitude until failure. Different limit states including the ultimate condition will be investigated. Specific objectives of the project are to determine:

- a) Any constructability issues related to assembling various bridge components and connections,
- b) interaction among different bridge components,
- effect of combined gravity and bidirectional seismic loading on ABC connections, the
   effectiveness of CFRP tendons in minimizing residual displacements under strong
   earthquakes, and
- d) adequacy of emerging seismic design guidelines for ABC connections.

#### A.4 Description of Tasks to Be Completed in Research Project

The proposed research will consist of the following tasks to accomplish the objectives of the study:

#### **Task 1- Literature Review**

80% Completed

An in-depth literature search is conducted to identify the most recent test data and analytical results on cyclic load or dynamic load studies of prefabricated bridge elements and their connections. The search includes any tests or analyses of ABC bridge systems subjected to seismic loading. Included is precast deck panels and their connections to girders and to other panels.

Under Task 1 of the study, the literature search is updated and expanded to identify any new information that could potentially enhance the menu of different earthquake-resistant ABC elements and connections.

#### Task 2- Evaluate ABC connections and details

80% completed

The catalog of prefabricated elements and ABC connections is prepared and a rating system is developed to help identify optimum ABC details that factor in seismic performance, ease of construction, time saving, cost, durability, damage susceptibility, etc. For example, prefabricated columns may be solid, segmental, hollow, SCC (self-consolidating concrete) filled hollow columns, concrete-filled steel tubes, concrete-filled FRP (fiber-reinforced polymer) tubes, etc. The relative merit of these alternatives is evaluated. Another example is connection between columns and cap beams. Grouted ducts and pocket connections are among some of the most investigated connections. Another alternative adopted by some states involve the use of mechanical splices. These and any other emerging alternatives are assessed and pros and cons of each are identified. A few alternative SDCL connections under seismic loading have been developed. Relative merit of these connections is evaluated. Past research on SDCL connections for steel girders under seismic loading are limited but current research at the Florida International University could yield practical alternative connections. These details are assessed in collaboration with FIU researchers because one of the main objectives of this research is to study the seismic performance of SDCL connection detail at FIU Phase I of the FIU work aimed at developing a detail that is suited for seismic application. Phase II of the FIU study includes a component testing of the seismic SDCL detail, before incorporating the connection in the shake table test model. UNR and FIU researcher will maintain close cooperation during the project.

# Task 3- Develop preliminary design for a two-span large-scale bridge model for shake table testing: 50% Completed

Select ABC connection details and prefabricated elements that are ranked at the top of different alternatives are integrated in a, 0.35-scale, straight, two-span bridge models to be tested on the UNR shake tables. The preliminary dimensions of the assumed prototype are shown in Fig. 37. The width and the number of the girders of the bridge are approximately 80% of a bridge for a two-lane highway bridge. The width was reduced to allow for a larger scale of the bridge model. The details in Fig. 37 are preliminary and conceptual at this stage. Preliminary design of the steel girders, the columns, the cap beam, and the deck has begun. All the components will be precast elements except for the portion of the girder to cap beam connection detail that will utilize FIU's SDCL connection detail that requires closure pours. The key details to be decided are column connection to the footing, column-pier cap connection, girder-cap beam connection, deck-girder connection, and connections between adjacent decks. The preliminary shake table test setup is shown in Fig. 38.

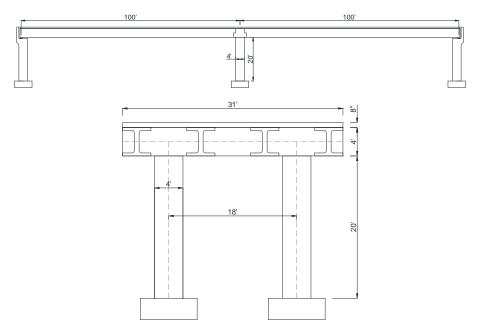


Fig. 37- Preliminary configuration of the prototype

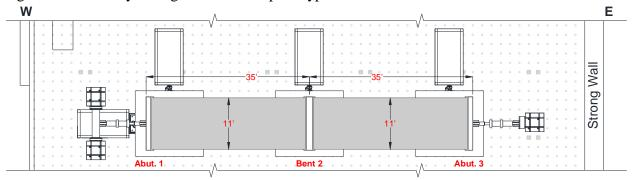


Fig. 38- Plan view of the preliminary test setup

The preliminary design of the steel superstructure utilizing four steel girders was carried out. Figure 39 shows the details of the steel girders. The girders include welded studs for connection of precast deck panels that are being designed. The cross frame location are marked in the figure. Details of the cross frames are shown in Figure 40. A request was made to the National Steel Bridge Alliance in July for donation of the steel components for the superstructure. Based on discussion between the Director of ABC-UTC and NSBA, the girders, cross frames, and other accessories are to be donated to UNR.

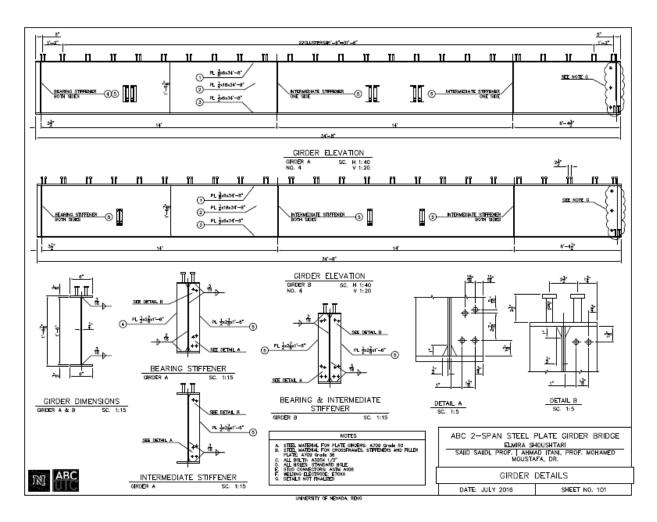


Fig. 39 – Details of superstructure steel plate girders.

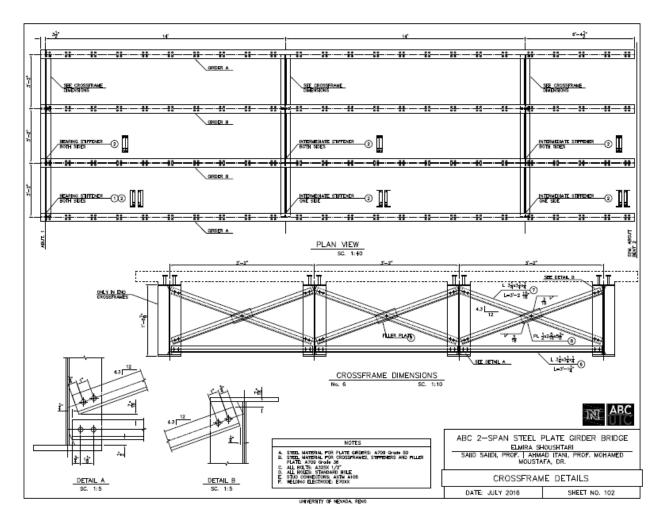


Fig. 39 – Details of superstructure cross frames.

Task 4 - Finalize bridge model details, construct and instrument the bridge model, and conduct shake table tests

Pending

Task 5- Process and interpret shake table test data and assess seismic performance of bridge model Pending

Task 6 – Conduct analytical studies of the bridge model Pending

Task 7 - Summarize the investigation and the results in final report

**Pending** 

#### A.5 Expected Results and Specific Deliverables

The deliverables from different tasks are as follows:

- Task 1: A synthesis of the literature review providing a summary of the state-of-the-art on seismic performance of different prefabricated bridge components and connections.
- Task 2: A summary of optimum ABC connections and prefabricated elements with a ranking system.
- Task 3: Preliminary plans and dimensions of a 2-span bridge model with connection details at all the joints in addition to the rationale for selection of the prefabricated elements and connections.
- Task 4: Finalized plans and details for a 2-span bridge models in addition to instrumentation plans and the earthquake simulation protocol.
- Task 5: Key processed data and interpretation of data that are indicative of the bridge seismic performance at the system and component levels in addition to video clips of bridge and connection movements and photos of damage progression at different locations of the bridge models.
- Task 6: A reliable analytical modeling method for inelastic seismic analysis of ABC bridge systems.
- Task 7: A report summarizing the key steps and procedures used in the study in addition to the data on seismic performance of the bridge model and the related analytical study results.

  Conclusions regarding component versus system performance of different components, interaction among different components, and variation of load path under different limit states.